

## **Symposium of the Microscopy Imaging Center**

UNIVERSITÄT BERN

# From Organoids to Organisms: Multiscale imaging

Date Friday November 30, 2018, 10:00 – 16:00

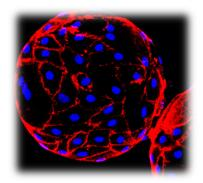
**Location** Langhans Auditorium, Institute of Pathology,

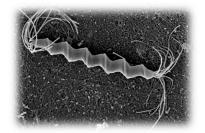
University of Bern, Inselspital, Entrance Freiburgstrasse 43A

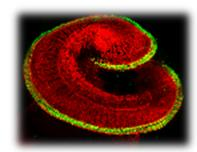
Scientific committee Nadia Mercader, Olivier Guenat

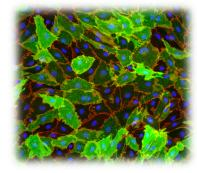
Approved for 0.5 day credit for continued animal experimentation











### <u>Registration</u>

15:20

15:50

http://www.mic.unibe.ch/symposium registration.php

### Organized by the

Microscopy Imaging Center (MIC), UniBE a collaborative initiative of

Marianna Kruithof-de Julio,

**Conclusions and farewell** 

University of Bern, CH

a conaporative irritiative o

m

the <u>Faculty of Medicine</u>, the <u>Faculty of Science</u> and the <u>Vetsuisse Faculty</u>.



Preclinical models of precision

medicine in prostate cancer























